

# The ultimate multitasker



#### 1 A800 Options

- First shot Second bean grinder
- Bean hopper: 1 × 2 kg, 2 × 1.2 kg, 2 × 0.6 kg,
- 1 × 2 kg + 1 × 0.6 kg, 2 × 1.2 kg + 1 × 0.6 kg or 2 × 0.6 kg + 1 × 0.6 kg, lockable
- One or two separate powder dosing units 0,6 kg or 1,2 kg (for chocolate or milk powder), lockable
- Coffee grounds chute assembly
- Cup sensor
- Raised feet (100 mm)
- Steam spout (S1), Autosteam (S2) (enhanced milk foaming) or Autosteam Pro (S3) (automatic milk foaming)
- Second milk type (only with the SU12)
- Special outlet for jug (instead of steam solutions)

## <sup>5</sup> Cup warmer

### Flexibility

Our product portfolio allows various assembly options - tailored to your needs.

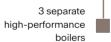




Franke Kaffeemaschinen AG cs-info.ch@franke.com

Franke Coffee Systems GmbH cs-info.de@franke.com





When quality meets versatility and speed: The Franke A800 is designed for fast preparation of large quantities. It combines state-of-the-art technology with an intuitive user interface. With its uncompromising quality, variety and performance the A800 lets your customers enjoy their coffee just the way they like it. And your employees can spend their time focusing on the customers rather than the coffee machine.

The A800 delivers exactly what your customers want: delicious coffee - versatile, fast and efficient.

CAPACITY*	SINGLE	PARALLEL
Espresso	160	238
Cappuccino	149	180
Coffee	109	141
Hot water	164	

\*Cups per hour according to DIN 18873



 $\bigcirc$ 



Touch Screen 10.4-inch comfort display with incredibly simple operating concept and attractive product presentation



FoamMaster™ module integrated as standard for perfect foam, every time

#### <sup>2</sup> Milk and Cleaning Systems

■ FoamMaster<sup>™</sup> (FM): hot and cold milk and milk foam, individually adjustable consistency, integrated cleaning system EasyClean (EC): automatic cleaning system with manual addition of the cleaning fluid. Perfect hygiene in just a few steps

<sup>3</sup> Flavor Station Automatic dosing station for up to three flavors

#### 4 Accounting System

Can be used for various payment methods, e.g. with coins, card Ideally suited to public or private vending applications

With four heatable trays



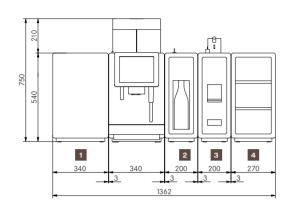
Franke Coffee Systems Americas cs-coffeesales.us@franke.com



# **Technical Data**

### Machine Models

Model	Power
A800	220-240 V 1LNPE 50/60 Hz 2.6-3.0 kW (16 A)
A800 FM EC	380-415 V 3LNPE 50/60 Hz 6.7-7.9 kW (16 A)
	220-240 V 1LNPE 50/60 Hz 4.4-5.2 kW (30 A)
	220-240 V 3LPE 50/60 Hz 5.6-7.9 kW (30 A)
	200-220 V 2LPE 60 Hz 4.5-5.3 kW (30 A)
	200-220 V 2LPE 50/60 Hz 4.5-5.3 kW (30 A)
	200-220 V 3LPE 50/60 Hz 6.8-8.1 kW (30 A)
	380 V 3LNPE 50/60 Hz 6.7 kW (16 A)
Dimensions	340 mm / 750 mm / 600 mm (W/H/D)
Weight (empty)	approx. 58 kg



### Add-on units

Cooling unit Electrical connection	<b>SU05 EC (5 I)</b> 220–240 V 1LNPE 50/60 Hz 0.72 A (10 A) 120 V 1LNPE 60 Hz 1.5 A (10 A) 220 V 1LNPE 50 Hz 0.72 A (10 A) 100 V 1LNPE 50/60 Hz 1.65 A (10 A)
Dimensions	270 mm / 540 mm / 475 mm (W / H / D)
Weight (empty)	approx. 20 kg
Compatible with	Model A800 FM EC
Colors	Black or anthracite
Cooling unit Electrical connection Dimensions Weight (empty) Compatible with Color	<b>KE200 EC (4 I)</b> 220-240 VAC, 1L N PE, 82 W, 10 À, 50-60 Hz 110 VAC, 1L N PE, 1.5 Á, 60 Hz 100 VAC, 1L N PE, 1.5 Á, 50-60 Hz 225 mm / 507 mm / 453 mm (W/H/D) approx. 13 kg Model A800 FM EC Stainless steel
<b>Cooling unit</b>	<b>UC09 EC (9 I)</b>
Electrical connection	220–240 V 1LNPE 50/60 Hz 1.0 A (10 A)
Dimensions	330 mm / 238 mm / 646 mm (W / H / D)
Weight (empty)	approx. 27 kg
Compatible with	Model A800 FM EC
Color	Black

#### Water connection

Metal hose with union nut G3/8", L = 1500 mm If possible on installation side: untreated water of drinking water quality (not from household decalcification system)
80–800 kPa (0.8–8.0 bar)
> 0.1l/sec
<25°C
4–8 °dH GH (German total hardness) /
7–14 °fH GH (French total hardness) /
70–140 ppm (mg/l)
3–6 °dH KH (carbonate hardness) /
50–105 ppm (mg/l)
6.5–7.5 pH
<0.5 mg/l

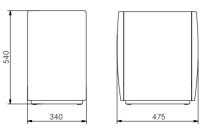
#### Water drain

Drain hose

Dia. = 16 mm, L = 2000 mm

### Add-On Units

SU12 EC (12 I)
220-240 V 1LNPE 50/60 Hz 0.72 A (10 A)
110-127 V 1LNPE 60 Hz 1.5-1.7 A (10 A)
220 V 1LNPE 50 Hz 0.72 A (10 A)
100 V 1LNPE 50/60 Hz 1.7 A (10 A)
340mm/540mm/475mm(W/H/D)
approx. 26 kg
Model A800 FM EC
Black or anthracite



Electrical connection
Dimensions
Weight (empty)
Compatible with
Colors

<sup>2</sup> Flavor Station

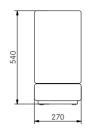
#### FS30

100-240 V 1LNPE 50/60 Hz 75 W (10 A) 200 mm / 540 mm / 453 mm (W / H / D) approx. 18 kg Model A800 FM EC Black or anthracite

#### Flavor Station Electrical connection Dimensions Weight (empty) Compatible with Colors

#### FSU30

220-240 V, 1L N PE, 50 W, 50-60 Hz 235mm / 415 mm / 350mm (W / H / D) approx. 15 kg Model A800 FM EC Stainless steel

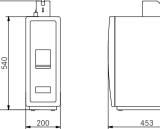




### Add-on units

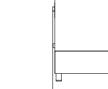
<sup>3</sup> Accounting system
Accounting systems
Electrical connection
Dimensions
Weight (empty)
Compatible with
Colors


#### AC200 Coin validator, Coin changer, Cashless system 85-264 V 1LNPE 50/60 Hz (10 A) 200 mm / 630 mm / 453 mm (W / H / D) approx. 18 kg Model A800 / A800 FM EC Black or anthracite





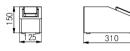


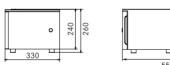


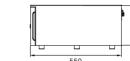


#### AC125 CL

85-264V 1LNPE 50/60 Hz (10A) 125 mm /150 mm / 310 mm (W / H / D ) approx. 2 kg Model A800 / A800 FM EC Black







## Dimensions Weight (empty)

4 Cup warmer

Electrical connection

Compatible with Colors

CW 220-240 VAC, 1L N PE, 110-130W, 50-60 Hz 110-127 VAC, 1L N PE, 80-130W, 50-60 Hz 100 VAC, 1L N PE, 80W, 50-60 Hz 220 VAC, 1L N PE, 110W, 50-60 Hz 270 mm / 540 mm / 454 mm (W / H / D) approx. 20 kg Model A800 / A800 FM EC Black or anthracite

